Online Antibody Registry™

Secure, Simple, Accurate, Essential

The speed and accuracy demanded of community and hospital blood banks calls for a new approach to record keeping—one that provides health-care professionals with fast, reliable access to critical information. Introduced in 2008, the online Antibody Registry^{\mathbb{N}} is the first system of its kind in the United States, and it delivers these essential attributes.

Why is the online Antibody Registry essential?

- Antibody information must be available 24 hours a day and as quickly as possible.
- Hospital staff must have a way to check their tests against a reliable database.
- Hospital staff need a resource that will both save time and alert them to potential problems that might lead to a delayed transfusion reaction.
- Increasing mobility among patients resulting from insurance changes and other factors requires a resource that provides immediate access to information.

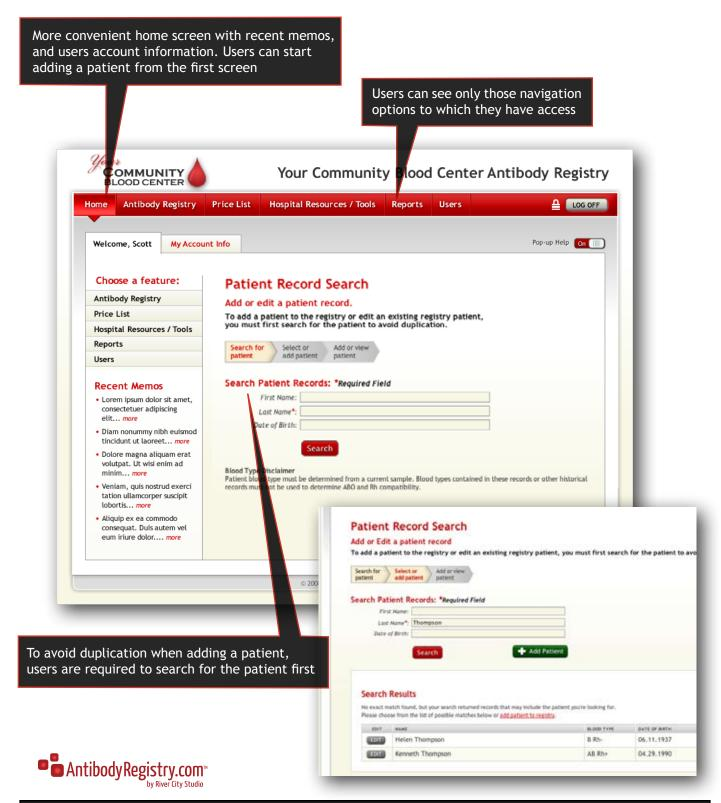
How does the online Antibody Registry meet security requirements?

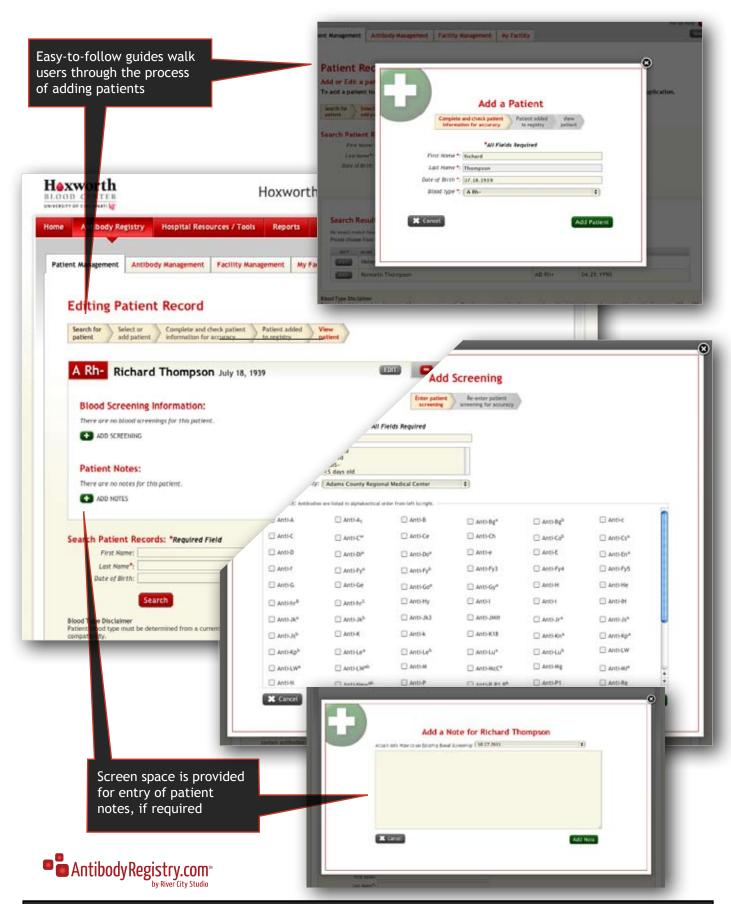
- The online Antibody Registry is HIPPA- and HITECH-compliant.
- The Registry resides on a secure server and includes an encrypted backup system.
- A password-protected login system secures access to the Registry.
- Anyone accessing the Registry is recorded and tracked through a timeand date-stamped database system.

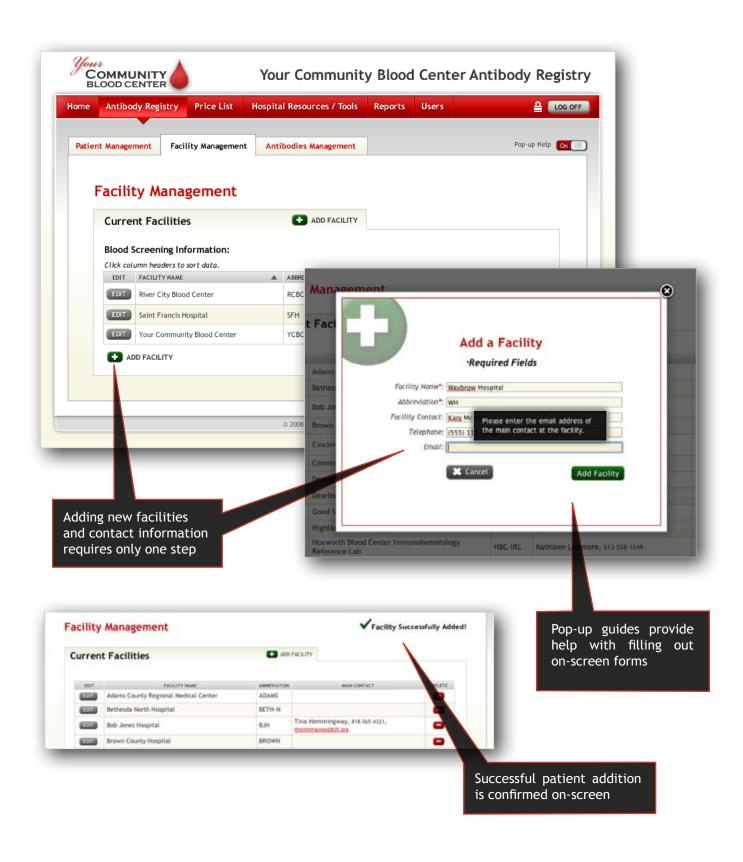


What makes the online Antibody Registry simpler than other systems?

The online Antibody Registry has been designed for ease of use. Shaped by extensive user-experience data, the Registry both incorporates the latest technology and addresses the needs of busy users in a number of ways:

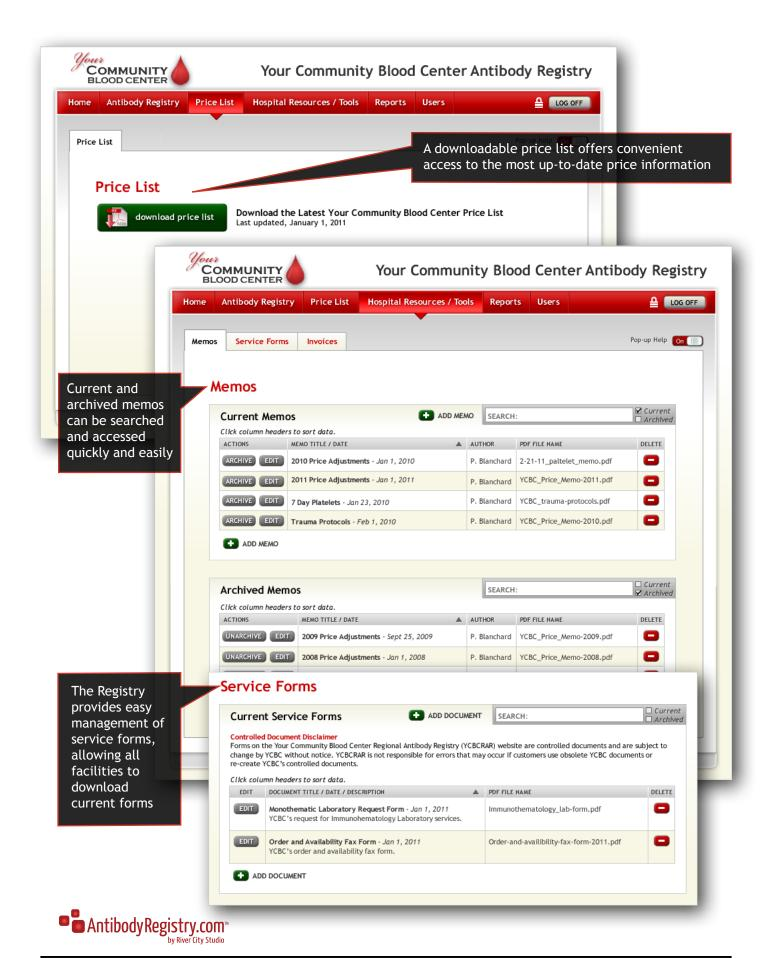


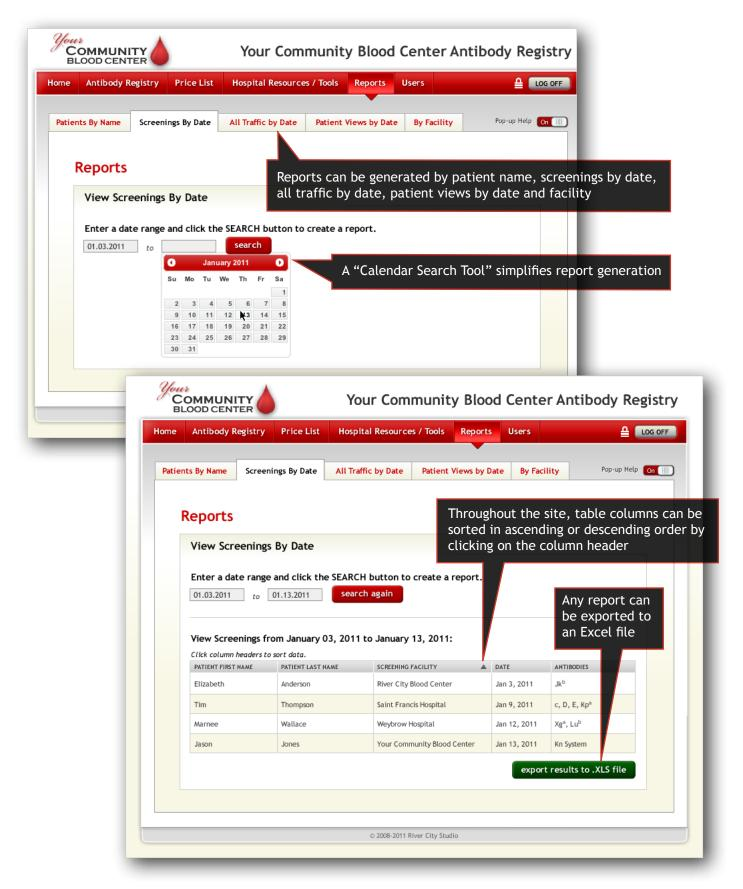




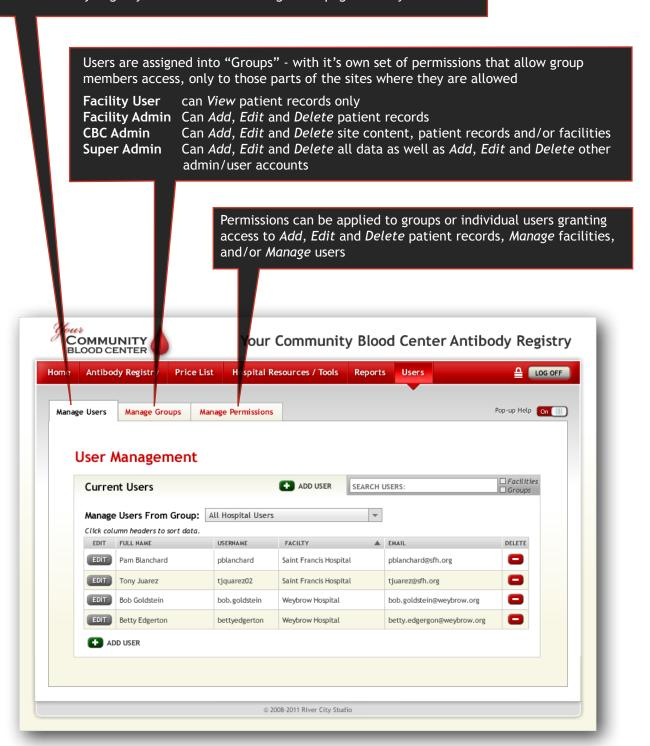


All antibodies are easily viewed and managed on a single page COMMUNITY Your Community Blood Center Antibody Registry **BLOOD CENTER** ce List Hospital Resources / Tools Reports Users LOG OFF Antibody Registry Facility Antibodies Management Pop-up Help On IIII Patient Management nagement Antibodies Management An antibody preview screen **Current Antibodies** ADD ANTIBODY shows exactly how the antibody will display before it is entered ANTIBODY DELETE EDIT ANTIBODY DELETE EDIT ANTIBO EDIT EDIT EDIT G EDIT Lua Aı EDIT Lub EDIT EDIT EDIT C EDIT hr EDIT LW EDIT EDIT Your Community Blood Center Ar body Registry EDIT EDIT (x)EDIT EDIT Add New Antibody Unless there is a superscripted or subscripted character, enter the entire antibody name, luding Streamlined spaces, in the first box. If the antibody name contains a superscripted or subscripted chara processes allow please enter only that character in the next box to the right and click on the "Superscript "Subscript" button. Follow this process until all superscripted or subscripted characters h users to add/edit entered. For spaces following a superscripted or subscripted character, leave the box to the empty and click on the "A Space" button. Please follow guidelines for capitalizing charact content on the antibody name. same page, saving Example time by eliminating extra page loads New Antibody: Preview: Zn System + Zn³ System Superscript Superscript Superscript Superscript Superscript Subscript Subscript Subscript Subscript Subscript A Space A Space ○ A Space A Space Preview: New Antibody: An "Add Antibody" tool makes adding This is: This is: This is: This is: This is: antibodies with O Superscript O Superscript Superscript Superscript Superscript subscripts and Subscript Subscript Subscript Subscript Subscript superscripts fast A Space △ A Space A Space A Space A Space and easy **x** cancel add antibody EDIT Fy3











What makes the online Antibody Registry more accurate than other systems?

